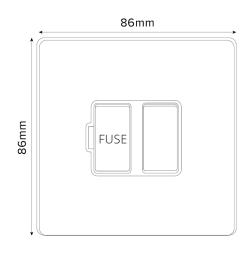
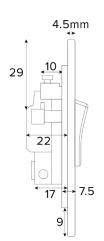
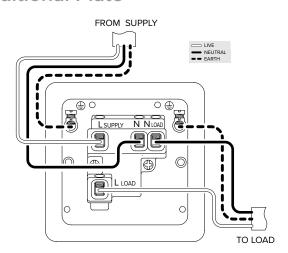
13A Switched Fuse - Traditional Plate







TECHNICAL SPECIFICATION

Standard(s) BS1363-4

Voltage Rating13 Amp, 250V™Switch TypeDouble PoleContact GapNormal Gap

Mounting Box Depth (Min) 25mm

Terminal Capacity $3 \times 2.5 \text{mm}^2$, $3 \times 4.0 \text{mm}^2$, $2 \times 6.0 \text{mm}^2$ (L&N) Earth Terminal Capacity $3 \times 2.5 \text{mm}^2$, $2 \times 4.0 \text{mm}^2$, $1 \times 6.0 \text{mm}^2$ (Earth)

Fixing Centres 60.3mm

Size 86mm x 86mm x 4.5mm (Plate thickness)

Product Class 1 Face plate must be earthed

Ambient Operating Temperature -5° to +40°C

Recommended Location Internal Use Only

Maximum Installation Altitude2000mIP RatingIP2XDSwitched PolesDoubleMains Frequency50hz - 60hz

Contact Gap Minimum 3mm